





### **PROJECT LOCATION:**

5540 BRIDGEHEAD RD, OAKLEY, CA 94561

### **PROJECT OVERVIEW:**

Site Plan

Building/Wall sign - Replacement

#### Approval Signature

I have reviewed the visuals within this document and I approve the designs and scope of work listed within.



### Site - Existing



### **Site - Proposed**

Project Name	Site #	Customer	Created by		
ARCO - AMPM & 2T	07126	ARCO	J. Senisse		
Revision #	Date	Scaled	Page #		
Original	04-21-2020	NA	1 OF 05		

PERMIT PACK www.projectcsi.com - P: (317) 537-1407



## SITE PLAN



# **Project Location**

5540 BRIDGEHEAD RD, OAKLEY, CA 94561



### **LEGEND**

Building/Wall sign to be replace

----- Subject Property Boundary

**NOTE:** THIS SITE PLAN DEPICTS APPPXIMATE LOCATIONS AND IS FOR INFORMATIONAL PURPOSES ONLY. NOT SUITABLE FOR LEGAL, ENGINEERING, OR SURVEYING

Parcel No (APN) 037-040-025 Land Use Cat. Service station 1.307 - AC. Parcel area. **Project Name** Wall sign & Two Tier price 07126 Site

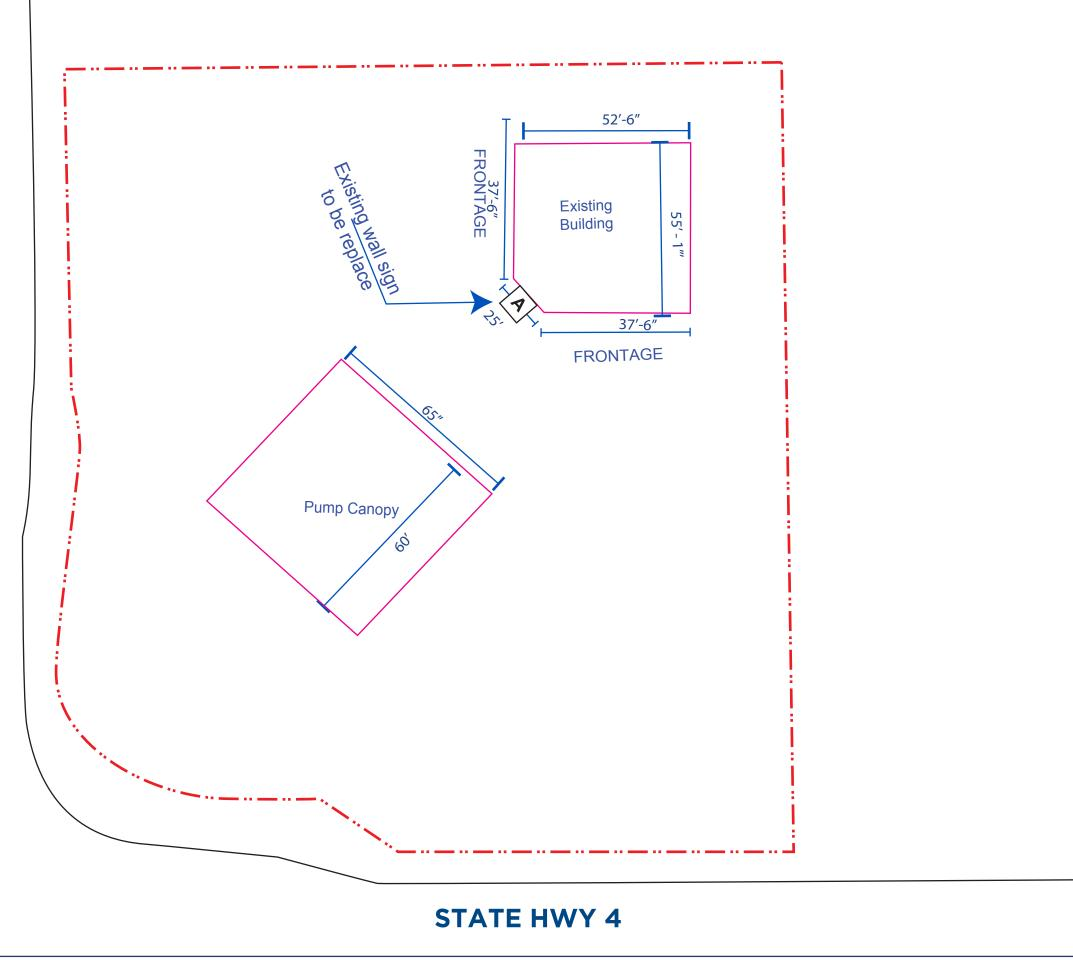
04-21-2020 **Date** 1" = 30' Scale **Page** 

# PERMIT PACK

**PROJECT CSI** 

11411 Overlook Drive Fishers, IN 46037 USA www.projectcsi.com - P: (317) 537-1407

RD BRIDGEHEAD



# BUILDING/WALL SIGN

## Proposed



**EXISTING** - Front view (A)

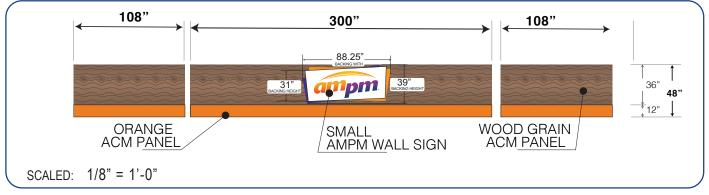


P	R	O	P	0	S	Ε	D		Front	view	(A)	
---	---	---	---	---	---	---	---	--	-------	------	-----	--

Project Name	Site #	Customer	Created by	PERMIT P
ARCO - AMPM & 2T	07126	ARCO	J. Senisse	PROJECT C
Revision #	Date	Scaled	Page #	11411 Overlook Dr Fishers, IN 46037 U
Original	04-21-2020	NA	3 OF 05	www.projectcsi.com - P: (317

## BUILDING/WALL SIGN

Scope of work - Front view (A)





### **FRONT SIDE**



### **SCOPE OF WORK**

- REMOVE AMPM SIGN
- INSTALL ORANGE ACM PER INSTALL INSTRUCTIONS
- INSTALL WOODGRAIN ACM PER INSTALL
- INSTALL NEW SMALL AMPM WALL SIGN

#### **SPECS**

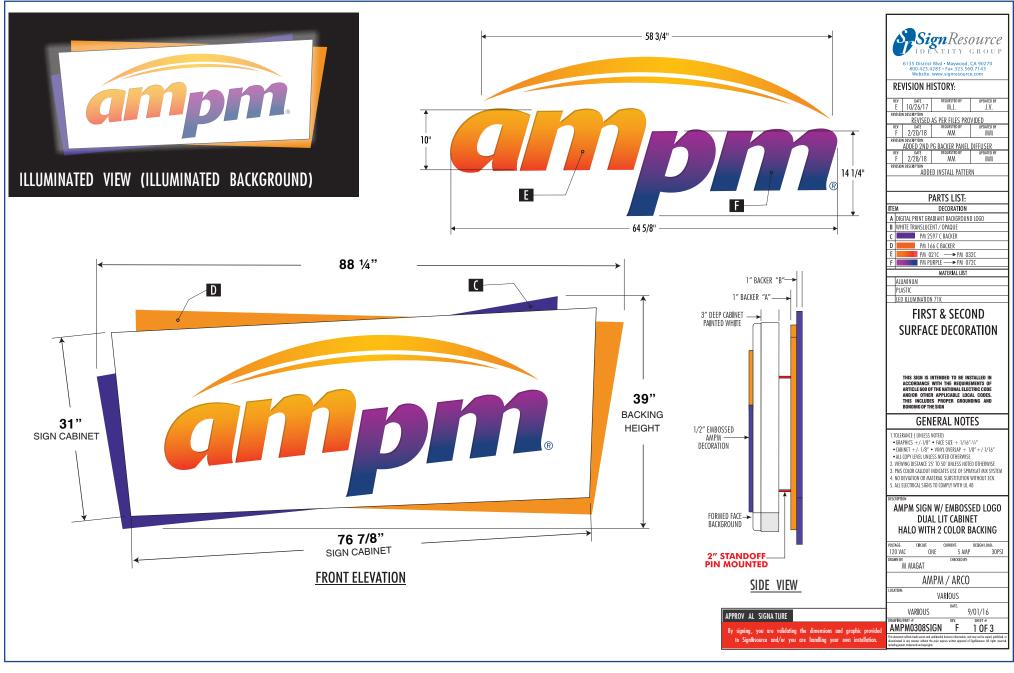
- WOODGRAIN ACM-PROVIDED BY SIGN RESOURCE
- ORANGE ACM-PROVIDED BY SIGN RESOURCE
- ALL PAINT PROVIDED BY INSTALLER
- SMALL AMPM SIGN AMPM0308SIGN PROVIDED BY SIGN RESOURCE

### **AMPM MINIMUM TREATMENT**

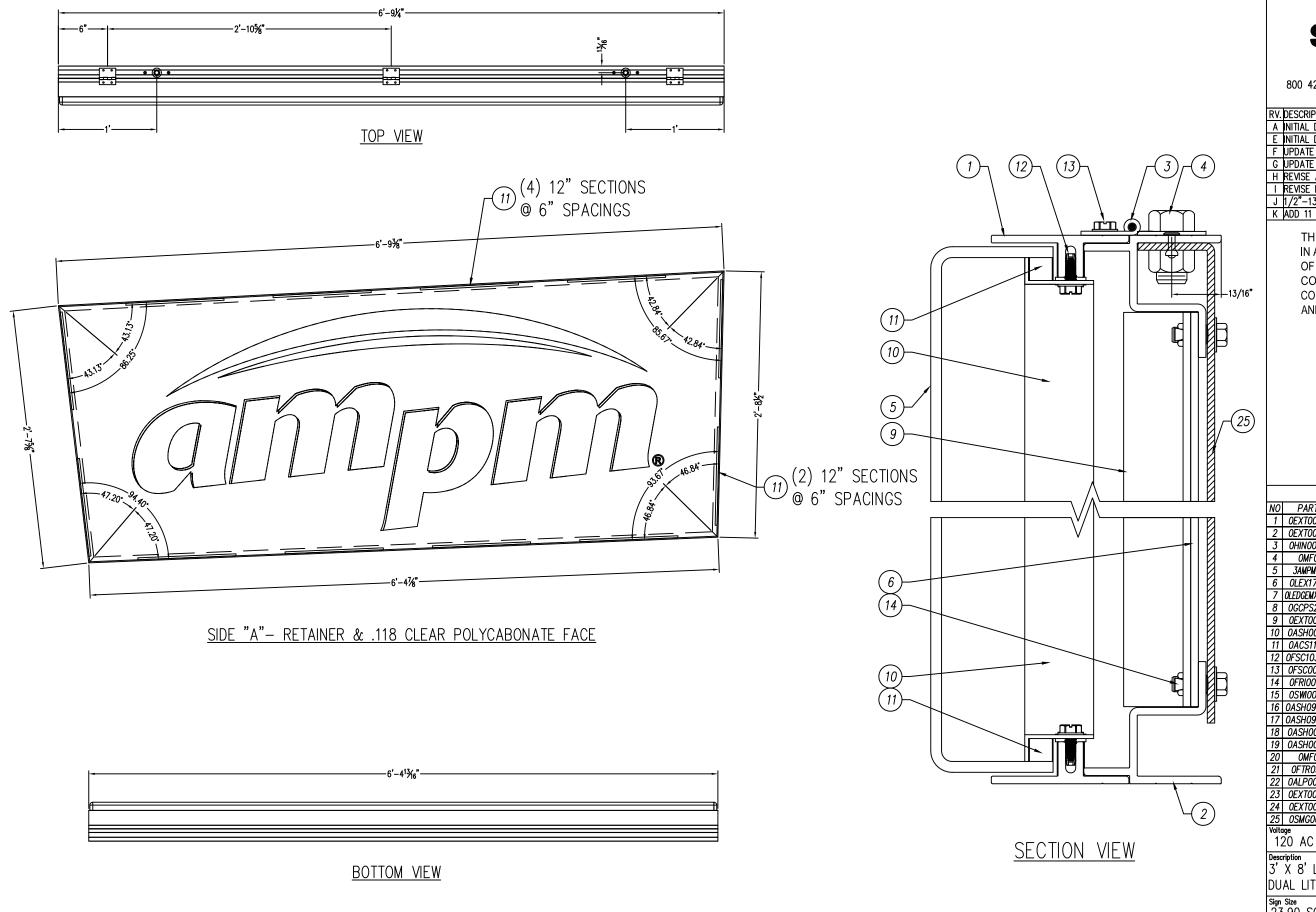
- 1 Dimensional "ampm" building sign
- 2 Woodgrain ACM Alucobond Aluminum Composite Material
- Orange ACM 166C Alucobond Aluminum Composite Material
- Benjamin Moore 1033 Hillsborough Beige - Satin Finish
- 6 Benjamin Moore 212130 Pewter High Gloss (Gutter or Awning)
- 7 POP Poster frames

Project Name	Site #	Customer	Created by	PERMIT P
ARCO - AMPM & 2T	07126	ARCO	J. Senisse	PROJECT C
Revision #	Date	Scaled	Page #	11411 Overlook D Fishers, IN 46037
Original	04-21-2020	See details	4 OF 05	www.projectcsi.com - P: (31

317) 537-1407



Project Name	Site #	Customer	Created by	PERMIT PACK
ARCO - AMPM & 2T	07126	ARCO	J. Senisse	PROJECT CSI
Revision #	Date	Scaled	Page #	11411 Overlook Drive Fishers, IN 46037 USA
Original	04-21-2020	NA	5 OF 05	www.projectcsi.com - P: (317) 537-1407





	<b>-</b>		
RV.	DESCRIPTION	DATE	BY
Α	INITIAL DRAWING RELEASE	04/11/16	
Е	INITIAL DRAWING RELEASE	12/13/17	JNV
F	UPDATE DRAWING	02/22/18	JNV
G	UPDATE DRAWING	04/28/18	C.I.
Ξ	REVISE ANGLE AND DIMENSIONS FOR CABINET	05/04/18	C.I.
_	REVISE LED LAYOUT & ADD DIFFUSER VINYL	05/25/18	C.I.
7	1/2"-13 ALL-THREAD	06/18/18	C.I.
K	ADD 11 GA. COLD ROLLED STEEL LIFTING STRAP	08/09/18	C.I.

THIS SIGN IS INTENDED TO BE INSTALLED IN ACCORDANCE WITH THE REQUIREMENTS OF ARTICLE 600 OF THE NATIONAL ELECTRIC CODE AND/OR OTHER APPLICABLE LOCAL CODES. THIS INCLUDES PROPER GROUNDING AND BONDING OF THE SIGN.

			FANTS LIST
	NO	PART #	DESCRIPTION
	1	0EXT000445	CIRCLE K WALL SIGN RETAINER
	2	0EXT000447	CIRCLE K WALL SIGN FRAME
	3	0HIN000202	2" X 2" X .060" PIANO HINGE
	4	OMF016	1 7/8"x3 1/2"-1/2" LIFT PLATE
	5		ARCO/AMPM 3' X 8' ID FACE
	6	OLEX177100	177" X .177" CLEAR POLYCARB BACKER
	7		GE TETRA MAX 24V 7100K WHITE
	8		GE 24V-100 WATT LED POWER SUPPLY
	9	0EXT000217	1" X 2" X .125" ALUM ANGLE
	10	0ASH000026	.063 ALUMINUM BKT.
	11	0ACS118055	.118" X 55" X 55" CLEAR MOD
			#10/32 X 1/2" HEX THREAD CUTTING SC
Γ	13	0FSC000005	#8 X 1/2 HEX" HEAD TEK SCREW

PARTS LIST

QTY
4
4
3
2
1
67
1
2
A/R
1/2
REW 16
4
A/R
1 10 0ASH00 11 0ACS11 12 0FSC10 13 0FSC00 14 OFRIO00D64 3/16" BLIND RIVET 
 15
 OSM000002
 RUBBER BOOTED TOGGLE SWTCH BLK.
 1

 16
 OASH0948103
 .090" X 48" X 103" ALUM. SHT. PANEL - PURPLE
 1

 17
 OASH0948103
 .090" X 48" X 103" ALUM. SHT PANEL - ORANGE
 1

 18
 OASH004878
 .125" "C" FORMED ALUMINUM CHANNEL
 2

 19
 OASH004878
 1 1/8"X1 1/2"X.125" ALUM. FORMED ANGLE
 4
 4

20 OMF016 1 7/8"x3 1/2"-1/2" LIFT PLATE
21 OFTR05120 1/2"ø-13 X 5" ALL-THREAD ASTM A193
22 OALP000004 1"O.D. X 1/8" ALUM. ROUND PIPE @ 2"
23 OEXT000704 1"X1"X.125" ALUM. SQ. TUBE @ 39 3/8" 4 2 4 2 24 0EXT000217 1" X 2" X .125" ALUM ANGLE 25 OSMG001001 2 1/2"X11 GA. COLD ROLL STEEL STRAP

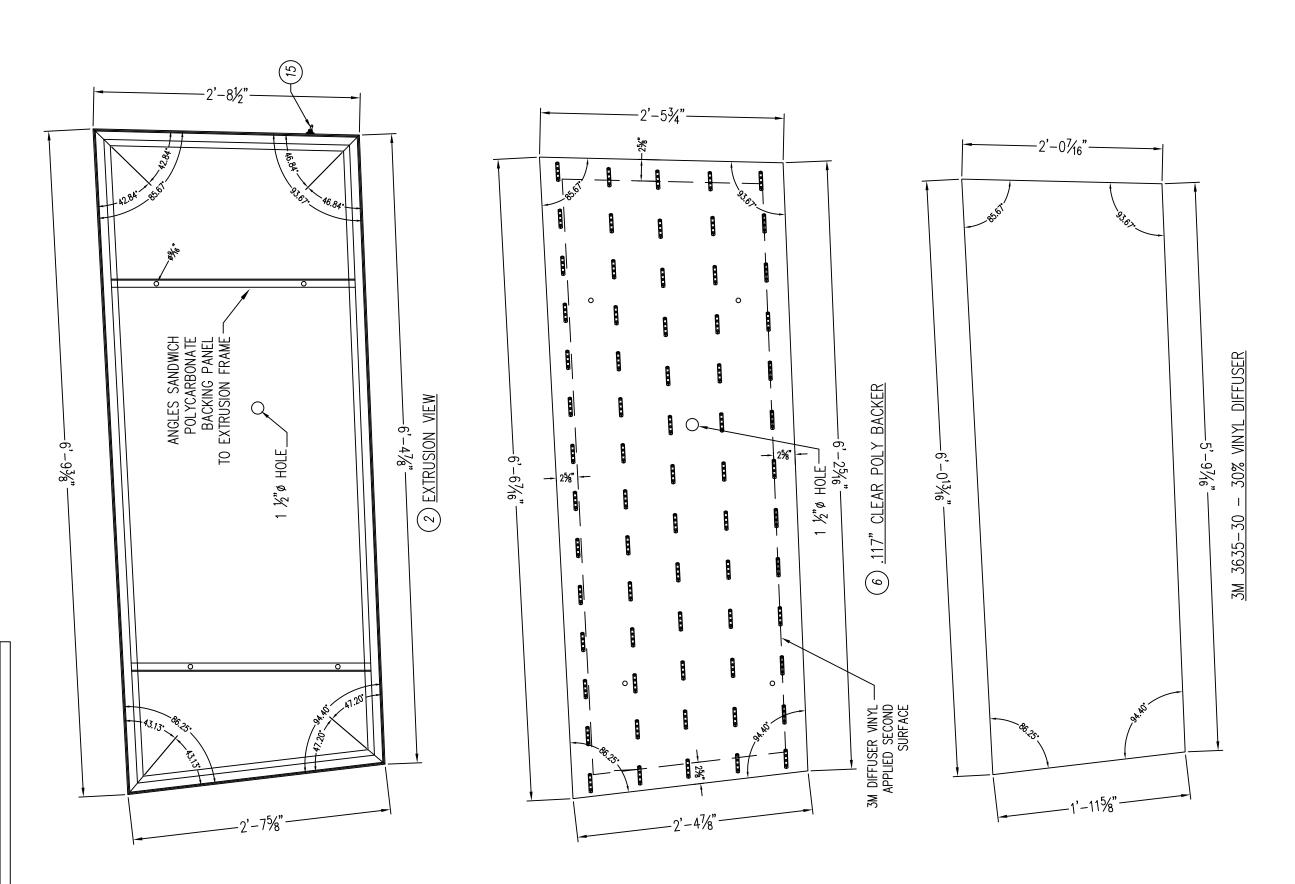
120 AC [1] ONE 1.1 AMPS 08/19/16 JŃV Description 3' X 8' LED-ILLUM. SINGLE FACE Checked By

DUAL LIT CABINET w/TWO COLOR BACKING Sign Size Design Load 23.90 SQ. FT 100 PSF 1 OF 9 CIRCLE K

AMPM0308SIGN

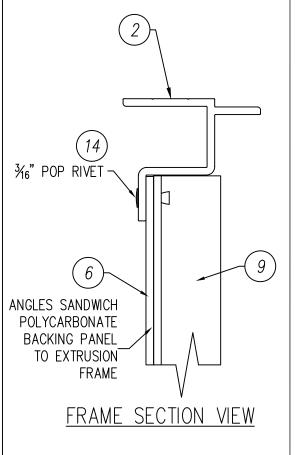
This document reflects trade secrets and confidential business information, and may not be copied, published, or disseminated in any manner without the prior express written approval of SignResource. All rights reserved, including patent, trademark and copyrights.

AMPM0308SIGN

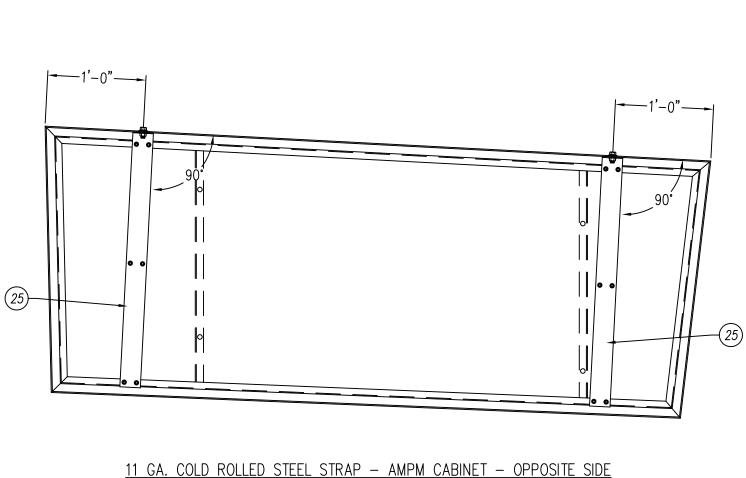


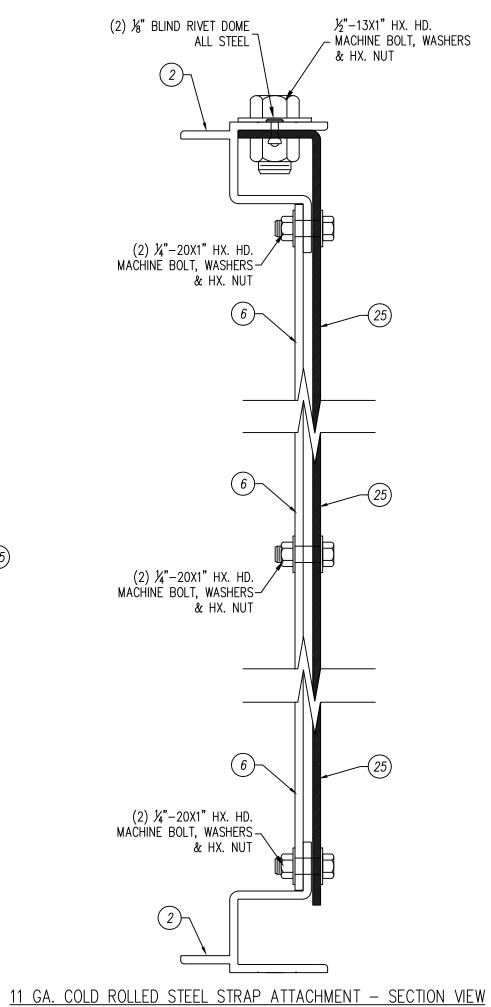


THIS SIGN IS INTENDED TO BE INSTALLED IN ACCORDANCE WITH THE REQUIREMENTS OF ARTICLE 600 OF THE NATIONAL ELECTRIC CODE AND/OR OTHER APPLICABLE LOCAL CODES. THIS INCLUDES PROPER GROUNDING AND BONDING OF THE SIGN.



Voltage 120 AC	Circuits	ONE	Current 1 1	AMPS	Drawn By JNV	Date ∩2	/19	/16
120 AC	נין	ONL	1.1	AIVII 3	UNV			
Description						Check	ed By	
3' X 8' LED-ILLUM. SINGLE FACE  DUAL LIT CABINET w/TWO COLOR BACKING  Sign Size   Design Load   Client   Page								
Sign Size		Design Lo	oad	Client		Page		
23.90 SQ.	. FT	100	PSF	CIR	CLE K	2	OF	9
Part Number AMPM03089	SIGN	Drawing 1		M0308	SIGN	Rev.	K	
This document reflects trade secrets and confidential business information, and may not be copied, published, or disseminated in any manner without the prior express written approval of SignResource. All rights reserved, including patient, trademark and copyrights.								

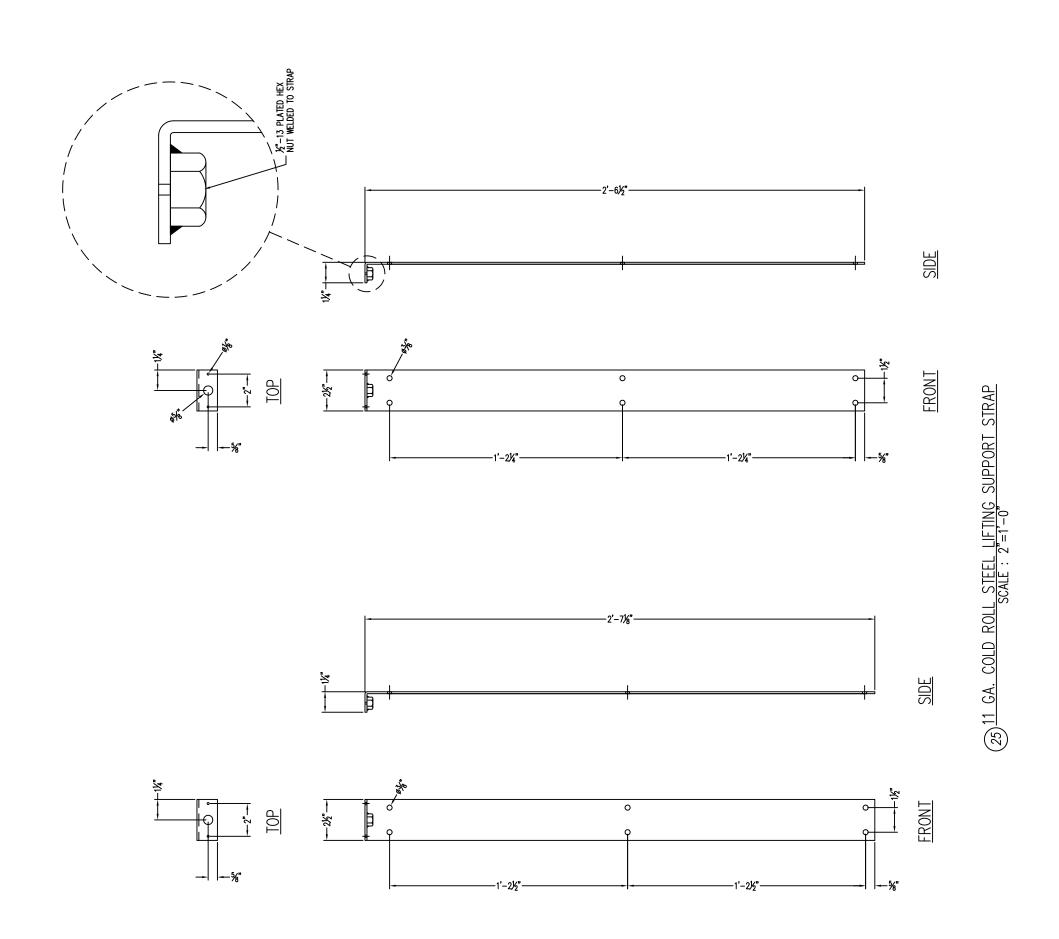






800 423-4283 - 323 771-2098 - Fax 323 560-7143 Website: www.Signresource.com

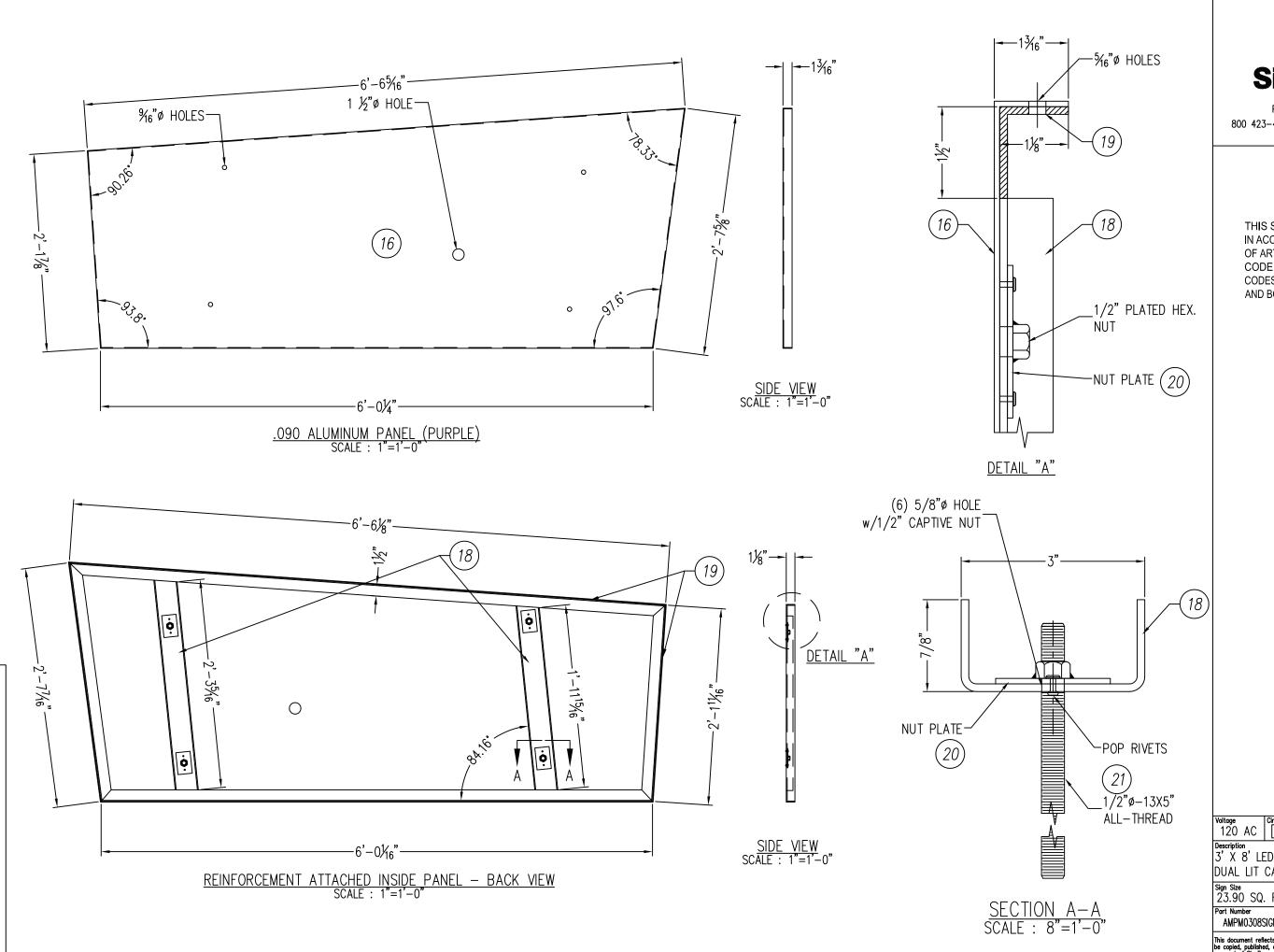
tage	Circuits		Current		Drawn By	Date		. $\square$		
20 AC	[1]	ONE	1.1	AMPS	JŃV	08/	/19/	16		
scription										
X 8' LED-ILLUM. SINGLE FACE  VAL LIT CABINET W/TWO COLOR BACKING										
n Size		Design Lo		Client		Page				
3.90 SQ.	. FT	100	PSF	CIRC	CLE K	3	0F	9		
t Number		Drawing 1				Rev.				
AMPM0308S	Д	AMPM0308SIGN								
document refle	ects trac	le secrets	and conf	idential busine:	ss information, and	d may i	not			





	Circuits	Current		Drawn By	Date	
120 AC	[1] ONE	1.1	AMPS	JNV	08/19	3/16
Description					Checked E	3 <b>y</b>
3' X 8' LEI DUAL LIT C					2	,
Sign Size	Design I		Client		Page	
23.90 SQ.	FT   100	PSF	CIR	CLE K	4 OF	F 9
Part Number AMPM0308SI	GN Drawing		M0308	SIGN	Rev.	, ,
This document reflec	rts trade secrets	and con	fidential husine	es information and	d may not	

This document reflects trade secrets and confidential business information, and may not be capied, published, or disseminated in any manner without the prior express written approval of SignResource. All rights reserved, including patent, trademark and copyrights.

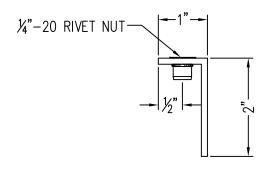




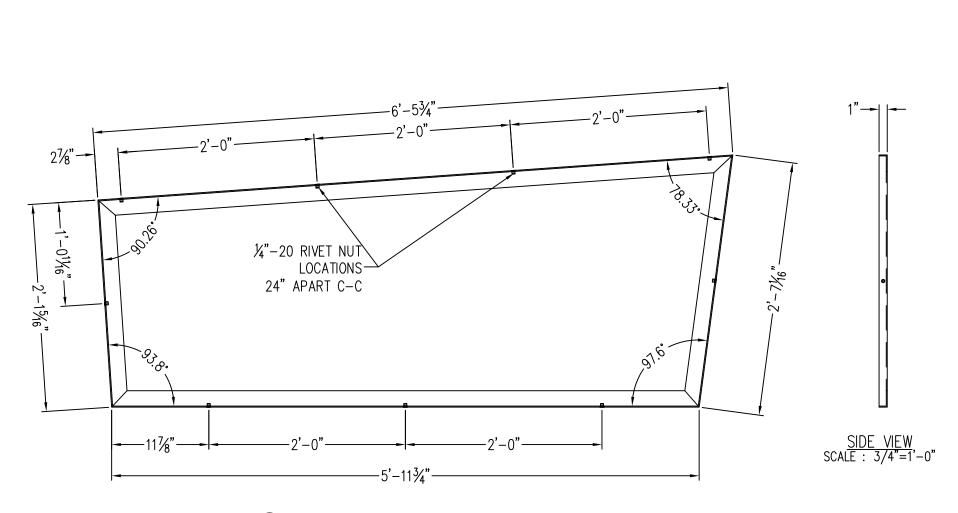
THIS SIGN IS INTENDED TO BE INSTALLED IN ACCORDANCE WITH THE REQUIREMENTS OF ARTICLE 600 OF THE NATIONAL ELECTRIC CODE AND/OR OTHER APPLICABLE LOCAL CODES. THIS INCLUDES PROPER GROUNDING AND BONDING OF THE SIGN.

	cuits	Current		Drawn By	Date	
120 AC [	[1] ONE	1.1	AMPS	JŃV	08/19,	/16
Description					Checked By	
3' X 8' LED-ILLUM. SINGLE FACE DUAL LIT CABINET w/TWO COLOR BACKING						
Sign Size			Client		Page	
23.90 SQ. F	FT   100	PSF	CIRO	CLE K	5 OF	9
Part Number AMPM0308SIGI	Drawing N	ю. МРЛ	Rev.			
This document reflects				ss information, an	d may not	

This document reflects trade secrets and confidential business information, and may not be copied, published, or disseminated in any manner without the prior express written approval of SignResource. All rights reserved, including patent, trademark and copyrights.



(24).125" ALUMINUM FRAME SECTION PROFILE



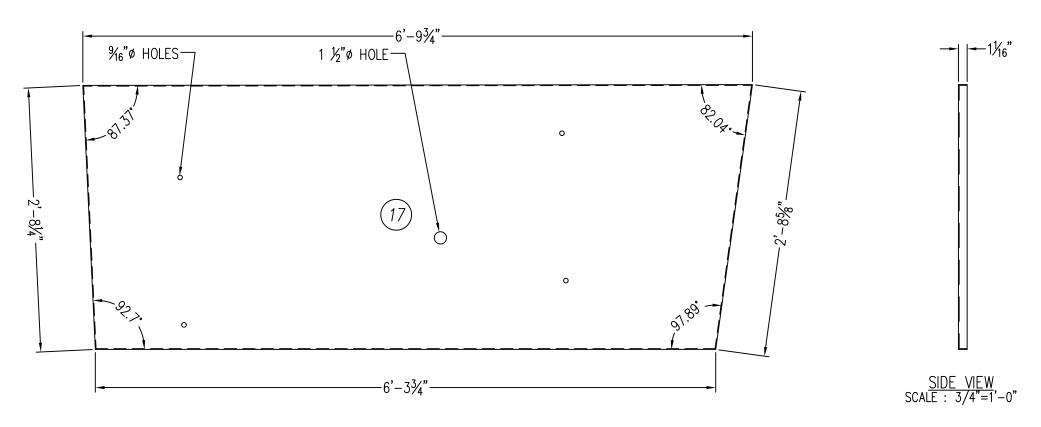
24).125" ALUMINUM ANGLE WALL FRAME SCALE: 1"=1'-0"



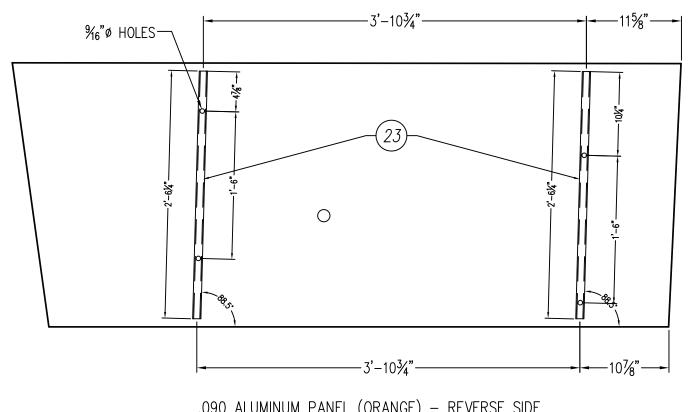
P.O. Box 549 - Maywood CA 90270 800 423-4283 - 323 771-2098 - Fax 323 560-7143 Website: www.Signresource.com

THIS SIGN IS INTENDED TO BE INSTALLED IN ACCORDANCE WITH THE REQUIREMENTS OF ARTICLE 600 OF THE NATIONAL ELECTRIC CODE AND/OR OTHER APPLICABLE LOCAL CODES. THIS INCLUDES PROPER GROUNDING AND BONDING OF THE SIGN.

Voltage 120 AC	Circuits [1]	ONE	Current 1.1	AMPS	Drawn By JNV	Date 08,	/19,	/16
Description 3' X 8' LED-ILLUM. SINGLE FACE DUAL LIT CABINET w/TWO COLOR BACKING Sign Size   Design Load   Client   Page								
Sign Size 23.90 SQ.	FT				CLE K	Page 6	OF	9
Part Number Drawing No. AMPM0308SIGN				SIGN	Rev.	K		
This document reflects trade secrets and confidential business information, and may not be copied, published, or disseminated in any manner without the prior express written approval of SignResource. All rights reserved, including patient, trademark and copyrights.								



# .090 ALUMINUM PANEL (ORANGE) SCALE: 1"=1'-0"




<u>.090 ALUMINUM PANEL (ORANGE) — REVERSE SIDE</u> SCALE : 1"=1'-0"



P.O. Box 549 - Maywood CA 90270 800 423-4283 - 323 771-2098 - Fax 323 560-7143 Website: www.Signresource.com

Voltage Circuit	s Curre	ent	Drawn By	Date		
120 AC [1]	ONE 1.	1 AMPS	JŃV	08/19/16		
Description	-			Checked By		
3' X 8' LED-ILLUM. SINGLE FACE DUAL LIT CABINET w/TWO COLOR BACKING						
Sign Size	Design Load	Client		Page		
23.90 SQ. FT	100 PSF	CIR	CLE K	7 OF 9		
Part Number	Drawing No.			Rev.		
AMPM0308SIGN	AMPM0308SIGN			K		
This document reflects trade secrets and confidential business information, and may not						

This document reflects trade secrets and confidential business information, and may not be copied, published, or disseminated in any manner without the prior express written approval of SignResource. All rights reserved, including patent, trademark and copyrights.



FRONT ELEVATION

SIDE VIEW

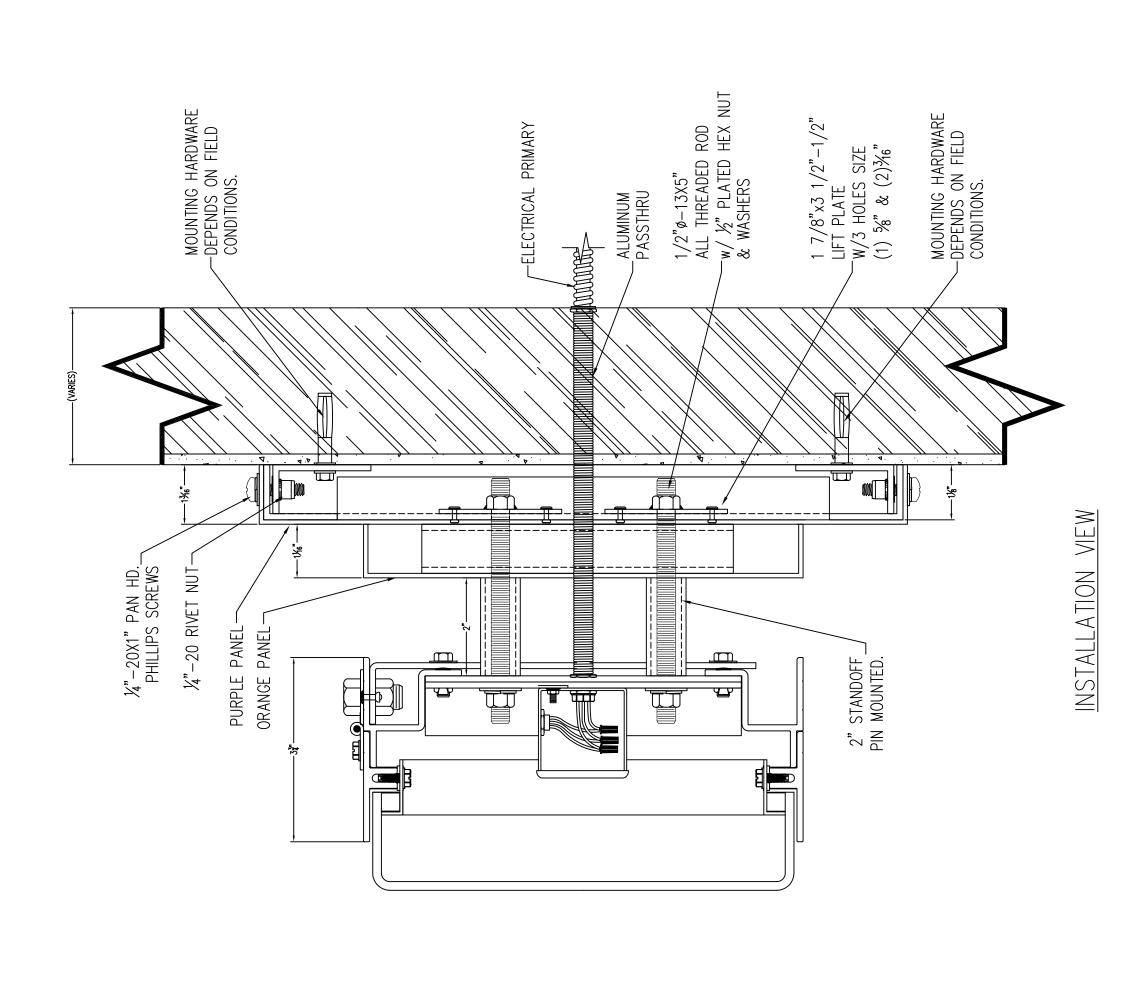


P.O. Box 549 — Maywood CA 90270 800 423-4283 — 323 771-2098 — Fax 323 560-7143 Website: www.Signresource.com

THIS SIGN IS INTENDED TO BE INSTALLED IN ACCORDANCE WITH THE REQUIREMENTS OF ARTICLE 600 OF THE NATIONAL ELECTRIC CODE AND/OR OTHER APPLICABLE LOCAL CODES. THIS INCLUDES PROPER GROUNDING AND BONDING OF THE SIGN.

Voltage Circui	ts C	urrent		Drawn By	Date	
120 AC [1]	ONE	1.1	AMPS	JŃV	08/19	9/16
Description	-				Checked I	Ву
3' X 8' LED-ILLUM. SINGLE FACE DUAL LIT CABINET w/TWO COLOR BACKING						
Sign Size	Design Load		Client		Page	
23.90 SQ. FT	100 P	SF	CIRCLE K		8 0	F 9
Part Number	Drawing No.				Rev.	
AMPM0308SIGN AMPM0308SIGN		<u> </u>				
This document reflects trade secrets and confidential business information, and may not						

This document reflects trade secrets and confidential business information, and may not be copied, published, or disseminated in any manner without the prior express written approval of SignResource. All rights reserved, including patent, trademark and copyrights.





THIS SIGN IS INTENDED TO BE INSTALLED IN ACCORDANCE WITH THE REQUIREMENTS OF ARTICLE 600 OF THE NATIONAL ELECTRIC CODE AND/OR OTHER APPLICABLE LOCAL CODES. THIS INCLUDES PROPER GROUNDING AND BONDING OF THE SIGN.

Voltage Circ	iits	Current		Drawn By	Date		
120 AC [1	] ONE	1.1	AMPS	JŃV	08,	/19/	/16
Description					Checked By		
3' X 8' LED-ILLUM. SINGLE FACE DUAL LIT CABINET w/TWO COLOR BACKING							
Sign Size	Design Lo	oad	Client		Page		
23.90 SQ. F	Γ 100	PSF	CIR	CLE K	9	OF	9
Part Number	Drawing 1				Rev.		
AMPM0308SIGN	A	AMPM0308SIGN			K		
This document reflects trade secrets and confidential business information, and may not be copied, published, or disseminated in any manner without the prior express written							

inis accument rejects trade secrets and commentate business minormation, and may not be copied, published, or disseminated in any manner without the prior express written approval of SignResource. All rights reserved, including patent, trademark and copyrights.

